

www.VanguardOnline.com



18122 SR9 SE, Suite F, Snohomish WA 98296

p: 360-668-5700 | f: 360-668-3335 | www.VanguardOnline.com US Patents # 5,385,770 & # 7,799,379

VANGUARD'S HERE TO STAY

Greetings!

I'd like to introduce Vanguard ADA Systems, as well as one of our products: **Vanguard Detectable Warnings.**

No doubt, like so many professionals, you're seeing more and more mention of detectable warnings on your bid requests, designs, and projects. You likely have already tried multiple other products, finding out all too well, they leave you wanting. I'm happy to inform you that those problems are now old news.



Vanguard products work every time and always install correctly*.

Vanguard makes installation problems disappear. It's easy to buy a box of "Brand X" detectable warnings and just plop them in. That's the way most people do it.

Vanguard is different. Very.

Vanguard Detectable Warnings, lower priced than most, with installers nationwide to properly install and guarantee their work, I'm confident you'll find that using the Vanguard product improves the overall quality and appeal of your finished project!





Liquid-applied Vanguard Detectable Warnings bond with the <u>entire</u> surface mechanically <u>AND</u> chemically! And because they're 100% seamless, water penetration that can cause freeze/thaw heave is simply *impossible*.

Vanguard is non-skid (not just "slip resistant") so your projects are safer than with any other system available for pedestrian traffic.

Vanguard is *liquid applied*, which means there are no seams or trip hazards, making them safer and longer lasting than any other detectable warning on Earth.


With Vanguard's patented "Zero Clearance" system, concrete recesses are a thing of the past!

Easier, faster, less expensive, safer... longer lasting! A better choice!


Sincerely,

Jon Julnes
President
Vanguard ADA Systems

And, you'll solve a common problem inexpensively; what to do in the case of manhole covers and gas vaults on pedestrian ramps.



You can have this...





You make the call. 360-668-5700



Table of Contents


Brand X Issues6
We Knew We Could do Better10
Save Time and Money, Eliminate the Headache! 13
Installation Process
Specifications
Substrate Requirements
Colors Available18
Why Should I Buy Vanguard Products?19
Customer Reviews20
Who Should Become an Approved Installer?22
Profit Analysis
ADA Required Placement Detail28



Brand X Issues

















Federal Access Board 12/16/2004:

"...current ADAAG 4.5.2 permits an accessible route to have a vertical discontinuity up to $\frac{1}{4}$ inch, although our draft rights-of-way guidelines will not permit such discontinuities on the ramp surface (except for the truncated domes themselves)."

Basically, what they're saying is: If it's a brick, tile, glue down or "wet-set" system, make sure you recess the installed product such that the only thing above grade when installed, are the domes themselves, not the tile backing and epoxy (it's a trip hazard, and it holds water). See page 6







We Knew We Could Do Better

- Non-Skid (not just "slip resistant")
- Liquid Applied (no more seams)
- Zero Clearance (no trip hazards)
- Fully Sealed, Bonded & Adhered from end to end, side to side

And all for the same price, or less, as Brand X products!




















Save Time and Money

Eliminate the Headache!



With Concrete Recess

 Saw cut asphalt
 \$300

 Demo asphalt
 \$375

 Dump fees
 \$225

 New concrete
 \$650

 Detectable warning
 \$225

 Traffic control
 \$775

 Labor/overhead
 \$775

 Total
 \$3,325

Time 3+ days



VANGUARD Surface Applied

Traffic control \$125
Detectable warning \$320
Labor/overhead INCLUDED
Total \$445

Time

3 hours

NO asphalt demo to set concrete in! Vanguard Installs <u>ON</u> Asphalt! (and <u>any</u> other hard surface)

Installation Process



Seal concrete



Apply liquid plastic SkidGuard



Peel wax paper off the adhesive backed template.



Apply dome template mats to SkidGuard



Apply liquid plastic dome material



Remove dome template mats



The latest demos from
Vanguard ADA Systems
can be found at
www.YouTube.com/VanguardADASys
or use your smart phone's QR reader here:



Specifications

Viscosity	6000 - 12000 cps, ASTM D2196 - Brookfield #7 spindle @20 rpm, 77°F		
Tracking	None after 60 minutes max., ASTM D711, 50mils wet @77°F		
VOC	25 g/l max., ASTM D2205		
Hardness	Shore Durometer, A-1, 80 minimum after 24 hours		
Tensile Strength	125 psi minimum at break, ASTM D638		
Percent Elongation	20% minimum, ASTM D638		
Water Absorption	Maximum 0.5% (ASTM D570)		
Chemical Resistance	7-day immersion test (no effect): ☑ Motor oil ☑ Anti-freeze ☑ Transmission fluid ☑ Gasoline ☑ Diesel fuel ☑ Road salts		
Adhesion	Portland cement; minimum 200 PSI. Asphalt; dependent on tensile failure of substrate		
Skid Resistance	Minimum 45 (ASTM E303) in units (British pendulum)		
Reflectivity	200 millicandella minimum initial reading when applied per VANGUARD specifications		
Composition	Comprised of resins, reactive monomers, pigments, glass beads, and fillers. Exact composition is at the manufacturer's discretion. The material is resistant to ultra-violet light.		
CSI Specifications	Truncated domes and all related installed surfaces to be installed according to manufacturers specifications. All detectable warning surface installations shall be at minimum, at least as non skid as the surrounding pedestrian surfaces.		

Substrate Requirements

Asphalt

Truncated dome installation on asphalt utilizes the same technique as concrete installations. The asphalt must be inspected by a VANGUARD installer prior to installation to determine if a mix or additive adjustment is required. Asphalt installations carry a 5 year warranty on labor and material (see full warranty information below).

Seal Coat

Vanguard products shall not be placed on asphalt or coal tar sealers. If surface has been sealed, grind entire area to be installed to remove all sealers.

Concrete

Minimum compressive strength 2500 PSI. Concrete must cure for minimum of 5 days in Southern states or 10 days for Northern states prior to the installation (due to wide swings in climatic environments nationwide). The Vanguard installer shall retain full discretion to determine whether it may (or should) be installed earlier or later than above defined timelines to insure proper bonding. All concrete coloring/additives shall be integral, not surface applied. All "surface curing" compounds or sealers shall be removed by method of grinding on any concrete that is less than 6 months old if deemed necessary by installer before the VANGUARD products are installed. Surface finish should be medium-broom finish for maximum adhesion.

Surfaces

All surfaces to be clean and dry.

Temperatures

Surface temperatures should not exceed 88°F, or be below 35°F. Adjustments should be made in appropriate mixing ratios for extreme temperatures. Some regional adjustments may also be required due to climatological discrepancies.

Installation Warranty

VANGUARD Detectable Warnings are warranted to not lose more than 5% of their surface installation/adhesion, color retention or non-skid characteristics over a 5 year period (occasional cleaning/pressure washing is recommended), assuming installation as per manufacturers specifications, and surface criteria. Detectable Warnings are not a driving surface, nor are they intended to be driven on (this includes damage from shopping cart "trucks"). Any damage caused by "dry steering" or blade snow removal is neither implied nor covered under this warranty. Surface coloring agents or sealers (see "concrete" section above) will alter this warranty.

Colors Available

Now you can have ADA required visual contrast while emphasizing the aesthetics of your project with the color options Vanguard offers.



Colors: Blue, Yellow (Federal Color Standard 33538), Red, Black, White

Why should I buy Vanguard products?

Detectable warnings (truncated domes) have been mandated since 1990. The U.S. Department of Justice stated that no other surface is "as detectable". Truncated domes are "Braille-for-Feet", assisting the blind

Key Points

- Market demand for detectable warnings is growing daily
- Vanguard product is unique in its seamless application and outlasts all other products
- In person, hands-on, on-site installation training is provided for every installer!
- Blind and visually impaired individuals have the right to access pedestrian areas and establishments
- Property owners prefer Vanguard
- Successfully participated in Montana Winter Durability Evaluation

and visually impaired to safely and confidently access businesses, work places, and pedestrian areas.

Vanguard participated in Montana's DOT 2 Year Post-Winter Evaluation. We wanted to see how our detectable warning product held up to the elements, chemical treatments, high traffic and blade snow removal.

(Go to: VanguardOnline.com/Resources.asp). Of all products tested Vanguard held up the best, along with *only* one other product.

Vanguard installations provide a full 5 year *Replacement* Warranty. Our warranty states that if it doesn't rip up the applied surface and it breaks free, a Vanguard installer will repair it at no charge. (See full warranty on page 17).





This is a product that the federal government mandates for accessibility compliance. Existing establishments are looking for something that will actually stay in place <u>as</u> installed. Vanguard has the <u>strongest</u> product warranty in existence.

Vanguard truncated domes provide "zero-clearance" surfaces due to their unique liquid application, following every nuance on the surface applied. A highly durable product that is virtually maintenance free and lasts for decades (not months).

Customer Reviews

Vanguard customers appreciate long-lasting, non-skid detectable warnings and the fact that their liability issues virtually disappear after they make the call to Vanguard.

"...The city and I were very pleased with the finished product. It is both functional and aesthetically pleasing...
Your product has passed the test of time in both of these well-traveled, weather beaten areas..."

Robert, ADaPT Engineering

"...The ramp is subject to heavy pedestrian traffic, deicing chemicals and mechanical snow removal equipment. The truncated domes have performed exceedingly well and Denver is considering establishing our own crews to install domes on the thousands of existing ramps within the City." Pat, Denver Public Works

"It is <u>well</u> worth the **expense** to have a maintenance free product that also conforms to the ADA guidelines."

Pamela, RPA, Property Manager

For more go to www.VanguardOnline.com/customers



With a 5 Year Replacement Warranty, you're sure to get maximum use out of Vanguard.

Anyone in business knows, products provided to clients reflect on the business *installing* them much more than they reflect on the manufacturer. The Vanguard System eliminates the blame game; Vanguard warranties are

always rock solid because the installer **is** the manufacturer. And it's liquid applied, onsite!

VANGUARD Surface Applied

4" of concrete

Consistent full depth and structural integrity

No Recess Required!

Surface applied with a 5 year *Replacement* Warranty! The process of a typical Vanguard installation totally <u>eliminates</u> the need

for concrete recesses required for tile or other detectable warning systems to achieve zero clearance. No concrete recess equates to lower labor cost, less time consuming construction, and <u>stronger substrate!</u>



This process <u>increases</u> the strength and stability of the underlying surface due to a *lack* of thin, weak points created by concrete recesses from other products (and a lack of structural integrity below).

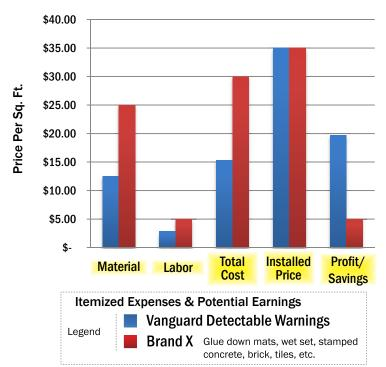
2" Brand X		Comparable inset tile product with recess creates inconsistent surface depth and strength
2" of concrete	4"	50% loss of sub-base structural integrity

Who should become an Approved Installer?

City staff and skilled entrepreneurs will succeed with Vanguard products. The opportunity and market demand is already there, the savings or profit potential are incredible, and municipalities and contractors are asking for Vanguard products nationwide. Smart business people will position themselves with a trained crew of installers and focus on marketing products to clients with the maximum volume of projects.

Potential Clients: Government, regional municipalities, public works, commercial construction, property management, contractors, architects, etc.

Cost Analysis



What's it going to cost me?



When you are a Vanguard Installer the pricing below applies. In your kit, you will have 400 sq ft of materials, enough to cover 40 typical 10 sq ft ramps.

The following is the breakdown for materials and installation for a 250 sf job.

Item	Price
Disposable Detectable Warning Mats	\$624.38
Labor, 2 staff/10 hrs/\$35.00 hr.	\$700.00
Material (12.5 gallons)	<u>\$2,499.38</u>
Total cost*	\$3,823.76
Cost of Materials	\$12.52/sq ft
Total Cost <u>including labor</u>	\$15.32/sq ft



Congratulations!

You are about to become an approved installer for the world's LONGEST lasting, most durable, <u>non-skid</u> (not just "slip resistant"), easiest-to-repair, liquid-applied detectable warning.



Vanguard Detectable Warnings are the only product out there that can be installed on concrete, wood, steel, granite, brick and yes, the rumors are true... even asphalt surfaces (even porous asphalt) with a full warranty!





Vanguard is the only product that requires no epoxy, no pins, or bolts because, it's liquid applied, therefore, the material <u>is</u> the adhesive! Vanguard catalyzed plastic, follows <u>every</u> contour and nuance of the surface in every



Zero Clearance! No trip hazards! Bonds with every pore of the surface.

installation! And <u>always</u> stronger than the surface applied to.

It's the *only* detectable warning that has the color <u>fully</u> throughout the material ("integral" as originally mandated) insuring decades of color continuity.

Thanks to glass beads that are also integral in all Vanguard products, not only helping provide non-skid characteristics, they also reflect light, making them the one of the most visible detectable warnings under *all* lighting conditions.

Vanguard is the easiest, *least* costly, detectable warning to maintain.

Everything in life requires maintenance, Vanguard is no exception. Snowplows can pretty much damage titanium.

However, while other products require lane closures, traffic control plans, a backhoe costing thousands, 2 to 5 days of loss-of-use; Vanguard repairs require about 30 minutes, and cost maybe \$35.00.



Vanguard products will:

- Make you MONEY!
- Save you MONEY!
- Save you <u>TIME!</u>

See YouTube.com/VanguardADASys

Finished product, <u>BETTER</u> looking domes, "zero clearance", and <u>ALWAYS</u> perfectly in line!





Training Process

Installation training is *always* administered in person by a Vanguard representative as the final stage of establishing approved installers nationwide, public or private. This hands-on training takes approximately one half day and includes all aspects of the product application from start to finish.





Download an Approved Installer Agreement at:

www.VanguardOnline.com/kit.asp



Get a package deal and get going faster, for less.

We now offer the Vanguard Detectable Warnings Installer Kit. This kit gives you everything you need to install 400 sq ft of Vanguard Detectable Warnings <u>AND</u> on-site training to insure a perfect installation (and grateful customers).

Priced separately you would spend thousands more. We're making it easy for you to get started and <u>start making money</u>.

\checkmark	17.5 gallons Yellow Base	\checkmark	Nitrile Gloves
--------------	--------------------------	--------------	----------------

$$oxedsymbol{\square}$$
 Caution Tape (1.50") $oxedsymbol{\square}$ Roller Handle Extension

\checkmark	Chemical Masks	$\overline{\checkmark}$	Tarp Set (10 x 10)
--------------	----------------	-------------------------	--------------------

☑ 1 gallon Glass Beads

Actual Value Price: \$11,696.71

Installer Kit Price: \$8,995.00



ADA Required Placement Detail

If your installed detectable warnings don't look like the following pages, your detectable warnings are not in compliance with regulations.

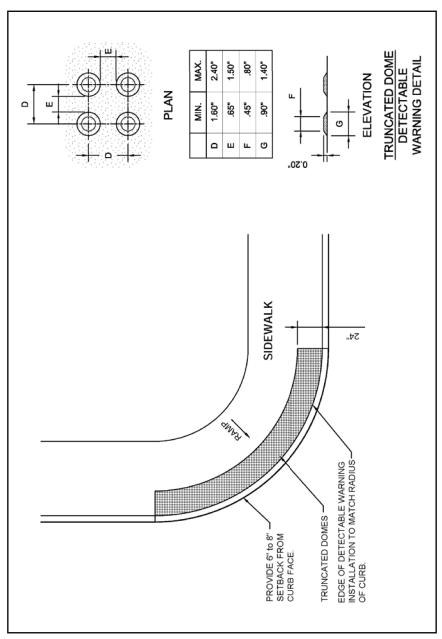
These CAD files are available for reference at http://www.vanguardonline.com/downloads.asp

These files are available for free use and dispersion.



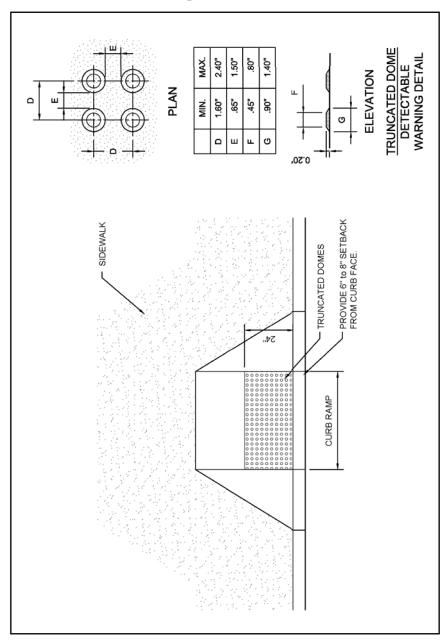


Detectable Warning at Blended Curb



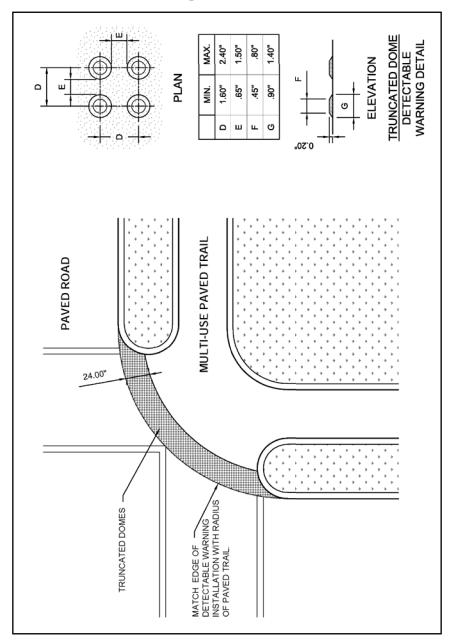
Truncated domes and all related installed surfaces to be installed according to manufacturers specifications. All detectable warning surface installations shall be at <u>minimum</u>, at *least* as non-skid as the surrounding pedestrian surfaces.

Detectable Warning at Curb Ramp



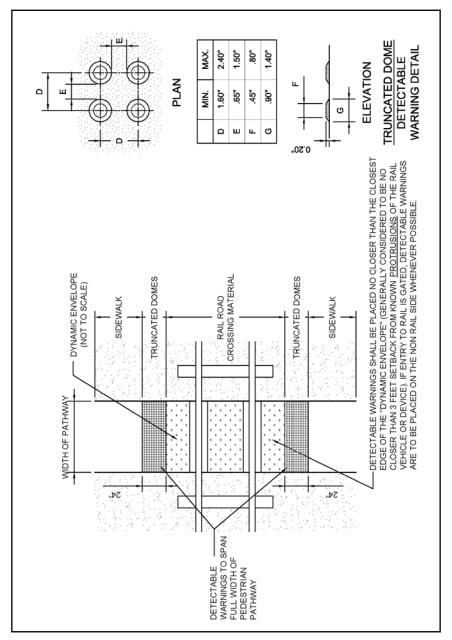
Truncated domes and all related installed surfaces to be installed according to manufacturers specifications. All detectable warning surface installations shall be at <u>minimum</u>, at *least* as non-skid as the surrounding pedestrian surfaces.

Detectable Warnings At Multi-Use Trail



Truncated domes and all related installed surfaces to be installed according to manufacturers specifications. All detectable warning surface installations shall be at <u>minimum</u>, at *least* as non-skid as the surrounding pedestrian surfaces.

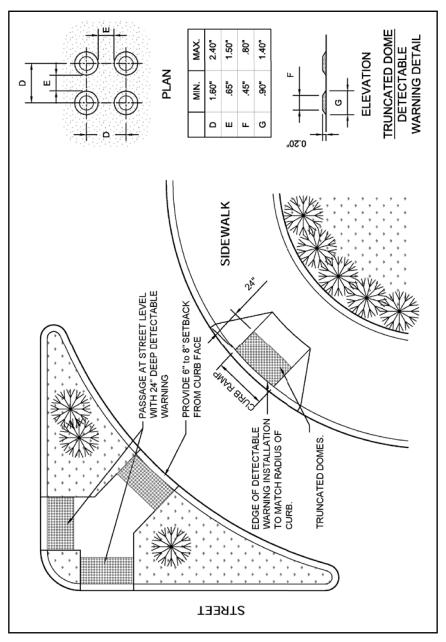
Detectable Warnings at Railroad Crossing



Truncated domes and all related installed surfaces to be installed according to manufacturers specifications. All detectable warning surface installations shall be at <u>minimum</u>, at *least* as non-skid as the surrounding pedestrian surfaces.

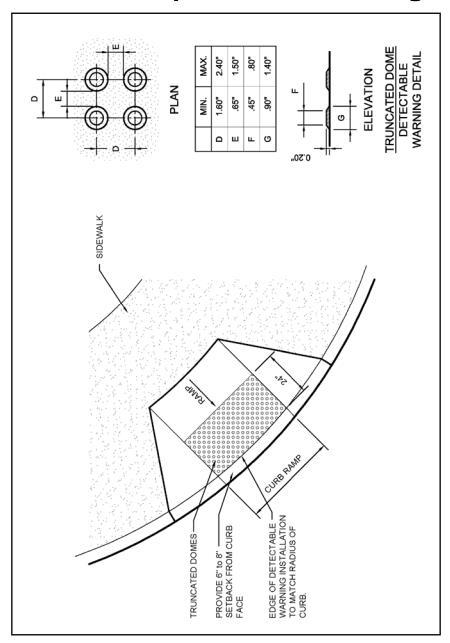
As manufactured by **Vanguard ADA Systems of America**, or equivalent.

Refuge Island with Detectable Warnings



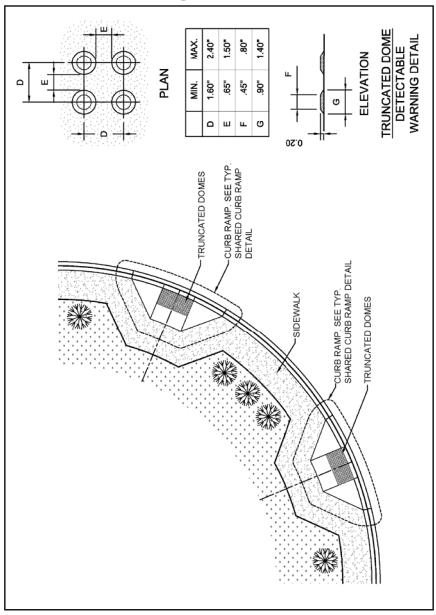
Truncated domes and all related installed surfaces to be installed according to manufacturers specifications. All detectable warning surface installations shall be at <u>minimum</u>, at *least* as non-skid as the surrounding pedestrian surfaces.

Shared Curb Ramp with Detectable Warnings



Truncated domes and all related installed surfaces to be installed according to manufacturers specifications. All detectable warning surface installations shall be at <u>minimum</u>, at *least* as non-skid as the surrounding pedestrian surfaces.

Perpendicular Ramps on Corner with Detectable Warnings

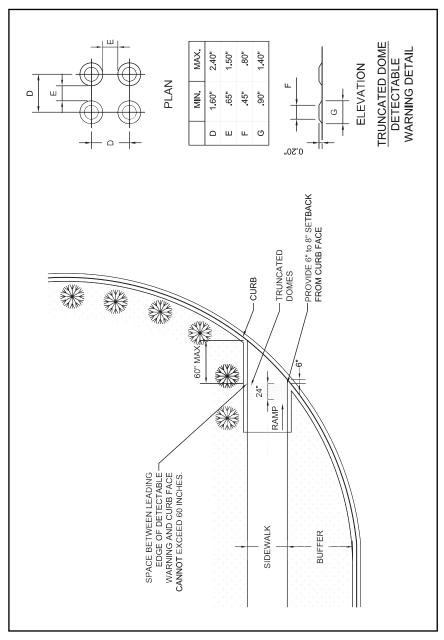


Truncated domes and all related installed surfaces to be installed according to manufacturers specifications. All detectable warning surface installations shall be at <u>minimum</u>, at *least* as non-skid as the surrounding pedestrian surfaces.

As manufactured by ${\bf Vanguard\ ADA\ Systems\ of\ America},\ {\bf or\ equivalent}.$

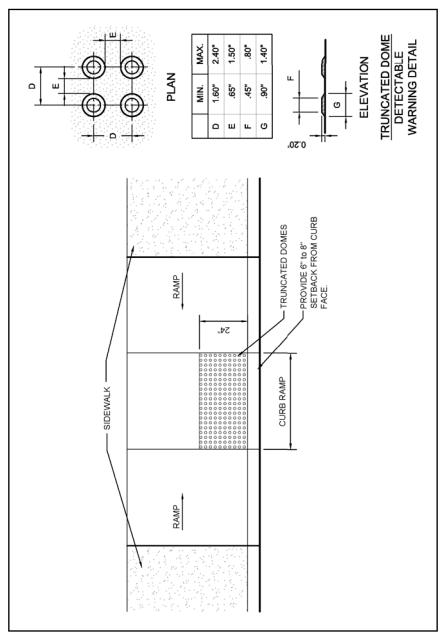
www.VanguardOnline.com

Sidewalk Ramp with Detectable Warnings



Truncated domes and all related installed surfaces to be installed according to manufacturers specifications. All detectable warning surface installations shall be at <u>minimum</u>, at *least* as non-skid as the surrounding pedestrian surfaces.

Transition Ramp with Detectable Warnings



Truncated domes and all related installed surfaces to be installed according to manufacturers specifications. All detectable warning surface installations shall be at <u>minimum</u>, at *least* as non-skid as the surrounding pedestrian surfaces.

As manufactured by Vanguard ADA Systems of America, or equivalent.

www.VanguardOnline.com

You can have this...





You make the call. 360-668-5700



Let's get started!





Use your smart phone's QR reader here or download an Approved Installer Agreement at:

www.VanguardOnline.com/kit.asp

Vanguard Detectable Warnings

- Liquid Applied
- ✓ Never Any Seams
- ✓ Zero Clearance
- ✓ Non-Skid
- ✓ Retroreflective
- Low Cost
- ✓ Longest Life

Detectable warnings are federally mandated by DOJ & FHWA. The Vanguard product outlasts <u>all</u> others, and offers a 5 year Replacement Warranty!



VANGUARD'S HERE **TO STAY**

18122 SR9 SE, Suite F Snohomish WA 98296

p: 360-668-5700 | f: 360-668-3335 info@VanguardOnline.com



US Patents # 5,385,770 & # 7,799,379

vdwbkltv022014